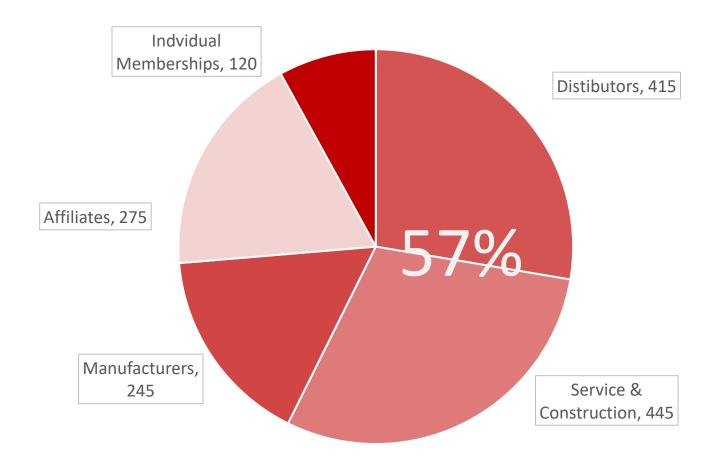
Association Update Jason K. Blake Executive Vice President-PEI



Membership Highlights



Association Summary:

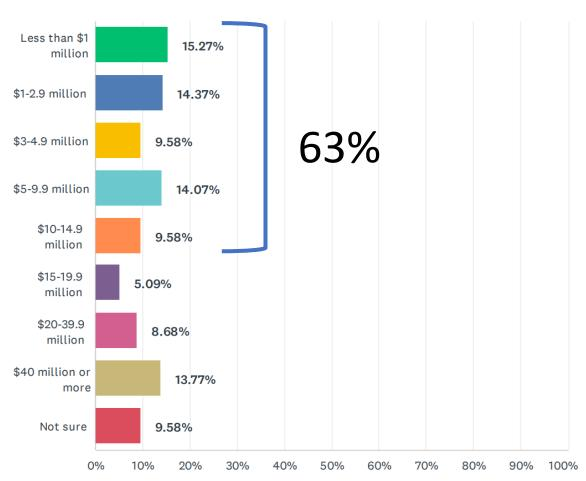


1,500 Members 100+ Latin America



Q6 Annual Sales VolumeOnly include fuel and fluid handling equipmentrelated products and services.

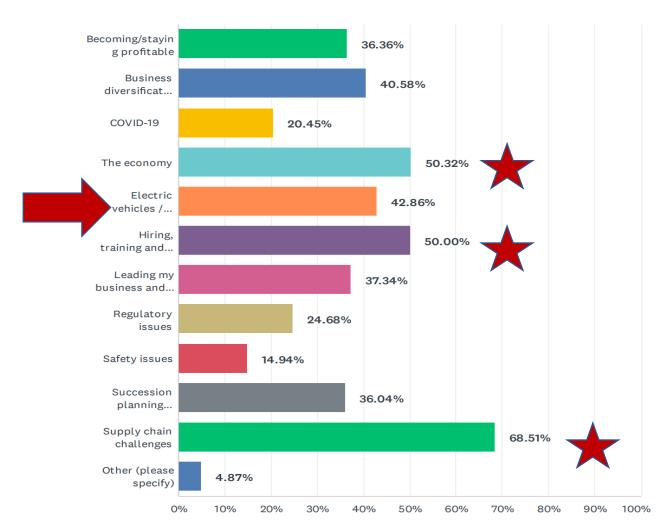






Q9 What are the biggest areas of concern for you right now? (Please all that apply.)

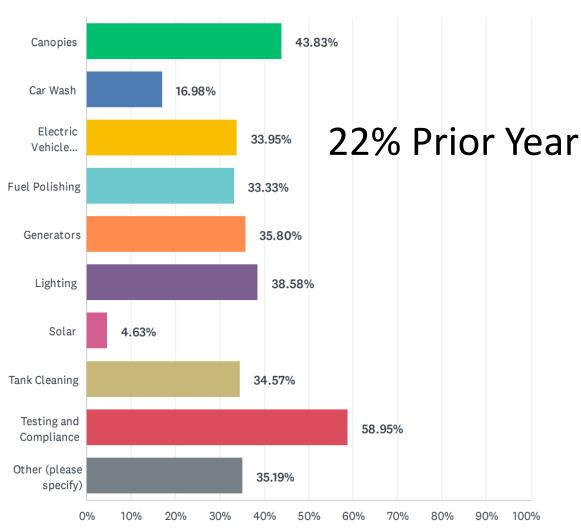
Answered: 308 Skipped: 61





Q2 Do you do business in any of the following areas? Check all that apply.

Answered: 324 Skipped: 45





Association Updates



PEI's Focus

"PEI is a member-centric organization."

- Education & Development
- Industry Voice & Knowledge Center
- Engagement "Networking"



<u>Directional Strategy and Related</u> <u>Objective</u>:

- improve PEI's share of its addressable market.
- increase member services in PEI for education and business solutions.
- improve member engagement.



PEI's Mission:

"PEI is the authority and source of information for the energy handling equipment industry.

PEI is a member-centric organization dedicated to improving the business and operational practices of its members and expanding opportunities for their growth."



Workforce Discussion

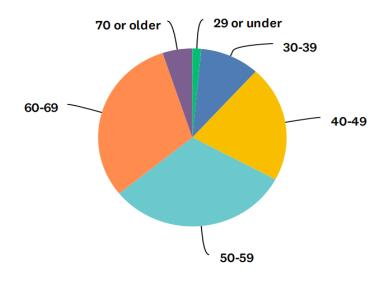


Current Workforce Environment:

- Every day in the U.S., 10,000 people turn 65, and the number of older adults will more than double over the next several decades to top 88 million people ...
- The U.S. manufacturing industry is looking to fill nearly half a million job openings, according to a report released in May by Deloitte and the Manufacturing Institute (MI). And that number is poised to grow; about 2.1 million manufacturing jobs are likely to be unfilled by 2030.
- A recent survey by RIDGID, a leading supplier of professional grade tools, reveals that a scant 6 percent of high school students hope to have a future career in the skilled trades defined as plumbers, carpenters, electricians, heating, ventilation or air conditioning installers, or repair people.
- Most like kind industries report they have a job opening rate more than three times the national average.



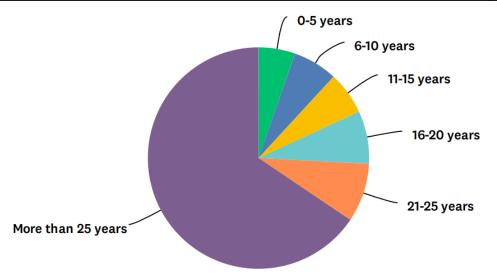
Industry Environment- Age



ANSWER CHOICES	RESPONSES
29 or under	1.51% 5
30-39	10.24% 34
40-49	21.08% 70
50-59	31.33%
60-69	30.72% 62% 102
70 or older	5.12% 17
TOTAL	332



<u>Industry Environment- Years in the industry:</u>



ANSWER CHOICES	RESPONSES
0-5 years	5.34% 18
6-10 years	6.53% 22
11-15 years	6.23% 21
16-20 years	7.72% 26
21-25 years	8.61%
More than 25 years	65.58%
TOTAL	337

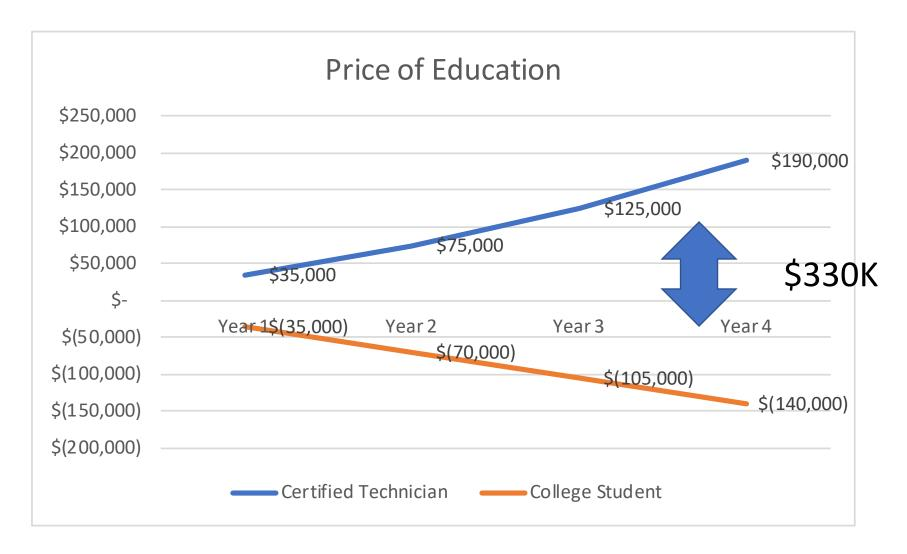


Are we there yet?





Current Landscape- At home making that decision:





Perception:




Train
vs.
Educate



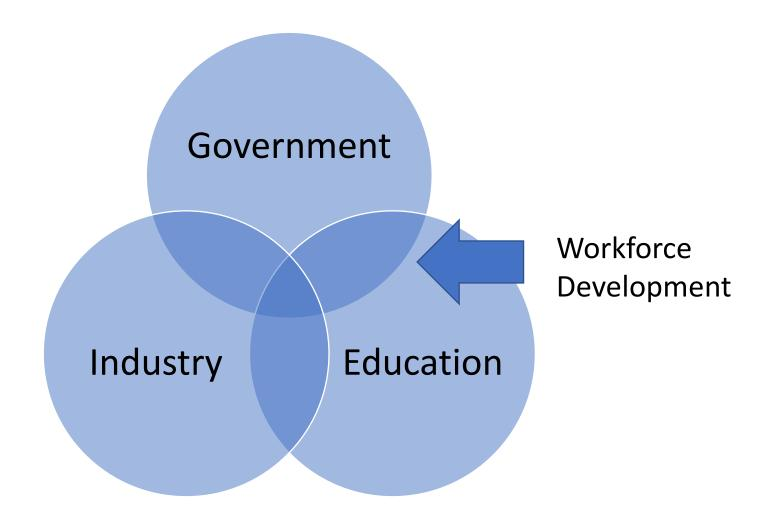
Our Industry Challenge:

- Limit of industry partners
- Lack of pipeline for new technicians
- Bureaucracy
- Perception Issue





Workforce Development-Influencers





Educate:

PEI- Solutions:

- Assessments
- Stackable credentials
- MasterCertification
- •Online Technician Learning.
- •Work based learning.
- Tracking the best.

